

PROJECT SUMMARY

WELLINGBOROUGH

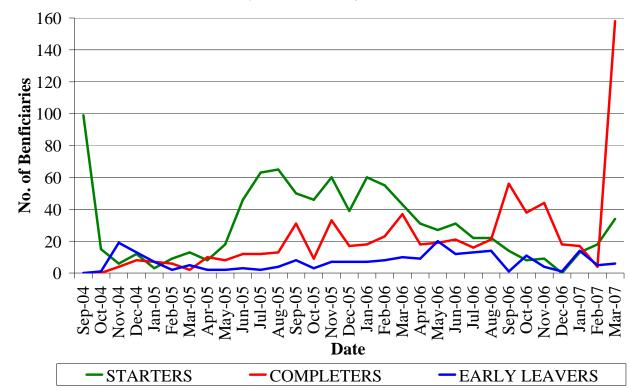
M. Musiol K. Wood, A. Bennett







Starters, Completers and Early Leavers Per Month

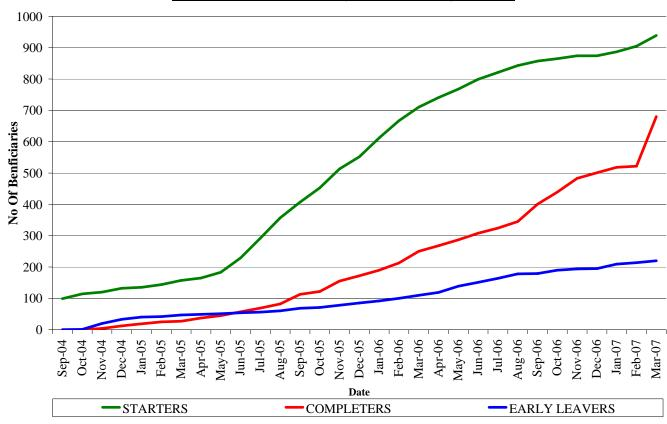


- With the exception of September 2004, for the first 9 months less than 20 beneficiaries were started per month in Wellingborough. This increased to over 40 beneficiaries per month and wound down in the last 8 months before project closure.
- Up until the last 7 months of the project (project closure), no more than 40 beneficiaries were completing the PS Plus 2
 project per month.





Cumulative Starters, Completers and Early Leavers



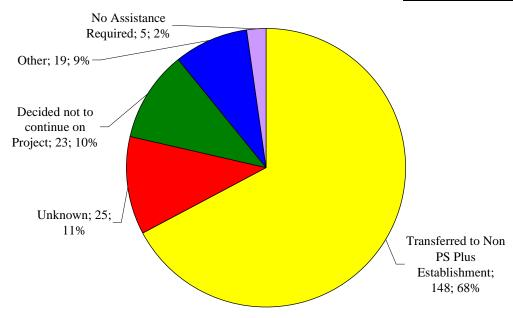
- Nearly 950 beneficiaries were started on PS Plus 2 in Wellingborough.
- o 900 beneficiaries finished in Wellingborough 680 completed the project and 220 left the project early.







Reasons for Early Leavers



Other reasons given for beneficiaries leaving the project early:

Reason for leaving	No. of beneficiaries
Deportee	3
Nothing Suitable	3
PS+2 exit strategy completer	3
Absconded	1
Accommodation issues	1
Immigration Issues	1
Mistakenly made a starter	1
Outcomes unable to be collected in time	1
Too Many Barriers	1
Unable to gain outcome other than CV	1
Unknown	1
Was missed off being closed down	1
Will find own means of training on release	1
TOTAL	19

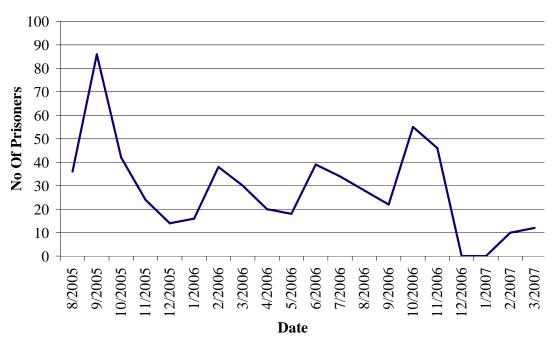
- o Of the 220 beneficiaries who left the project early, 68% (148) transferred to a non-PS Plus establishment.
- o 23 beneficiaries decided not to continue on the project, and 5 did not require any assistance.







Non-Starters Per Month



Reasons for prisoner not being started:

Reason	No. of Beneficiaries
Does not require PS Plus services at this time	194
Does not wish to be considered for PS Plus at this time	155
Does not meet required eligibility criteria	118
Transferred to non PS Plus establishment	73
Does not require PS Plus Services at this time due to detoxing etc.	23
Transferred before assessment entered	6
Other	3
Level of risk of harm	2

- o Most months, over 20 prisoners were seen and deemed unsuitable for the project.
- o In total, 574 prisoners were not started on the PS Plus 2 project in Wellingborough.
- o 194 of the prisoners not started in Wellingborough did not require PS Plus Services and 79 prisoners transferred before being started on the project (6 transferred before the assessment entered and 73 to a non-PS Plus establishment).

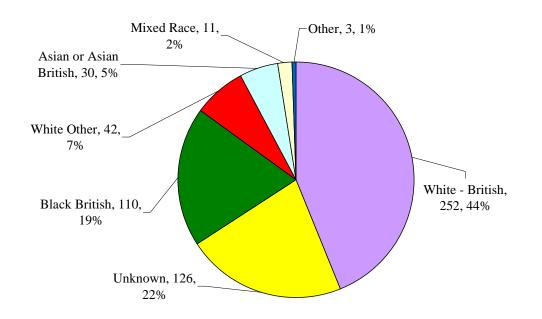






Ethnic Breakdown of prisoners not started

Nationality of Prisoners Not Started



Nationality	No. of beneficiaries
United Kingdom	340
Unknown	118
Other	73
Jamaica	32
Somalia	6
Irish Republic	5
TOTAL	574

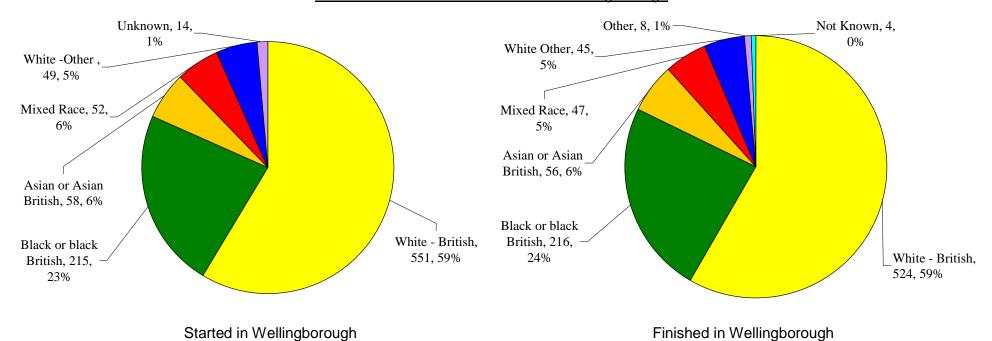
- The majority of the prisoners not started on the PS Plus project were White-British (44%) and from United Kingdom (59%).
- \circ The ethnic origin for 1 in 5 and the nationality of 1 in 5 of the prisoners not started was unknown.
- Ethnic minorities account for 33% (193 prisoners) of the prisoners not started.





Beneficiaries Started On PS Plus

Ethnic Breakdown of Beneficiaries in Wellingborough



- o 59% (551) of the beneficiaries who started and 59% (524) of the beneficiaries who finished in Wellingborough were White-British.
- 40% (374) of the beneficiaries who started and 40% (364) of the beneficiaries who finished in Wellingborough were from ethnic minorities.







Nationality Breakdown of Beneficiaries in Wellingborough

Starting in Wellingborough

Nationality	No. of beneficiaries
United Kingdom	740
Unknown	139
Britain	15
Turkey	15
Jamaica	13
Irish Republic	10
Other	7
TOTAL	939

Finishing in Wellingborough

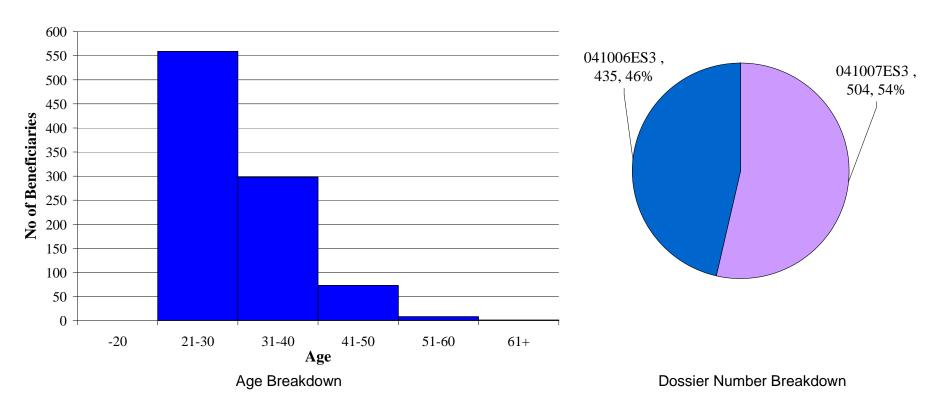
Nationality	No. of beneficiaries
United Kingdom	704
Unknown	140
Britain	16
Other	15
Jamaica	10
Irish Republic	8
Pakistan	3
Scotland	2
Portugal	2
TOTAL	900

- o 80% (755) of the beneficiaries who started in Wellingborough stated that their nationality is United Kingdom or British.
- o 80% (720) of the beneficiaries who finished in Wellingborough stated that their Nationality is United Kingdom or British.
- The nationality of 139 of the beneficiaries who started in Wellingborough and 140 of the beneficiaries who finished in Wellingborough is unknown.





Age and Dossier Number of Beneficiaries on Starting PS Plus 2



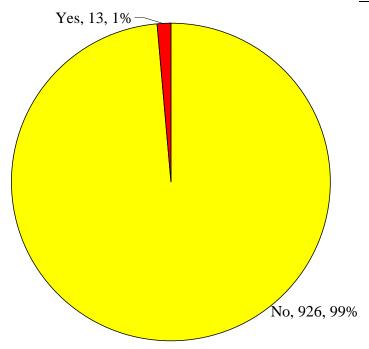
- The average (mean) age of the beneficiaries started in Wellingborough is 30 years and 2 months. The average (mode) age group is 21-30 years old.
- o 54% (504) of the beneficiaries are in the ESF Group 041007ES3 (male beneficiaries aged 28 and over).



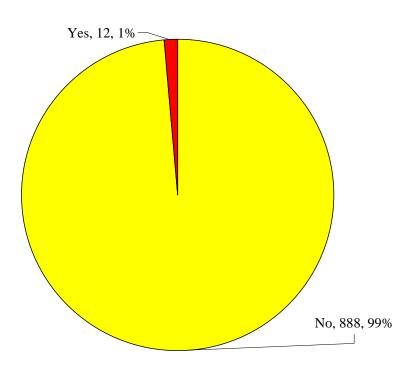




Disabled Beneficiaries



Beneficiaries Starting in Wellingborough

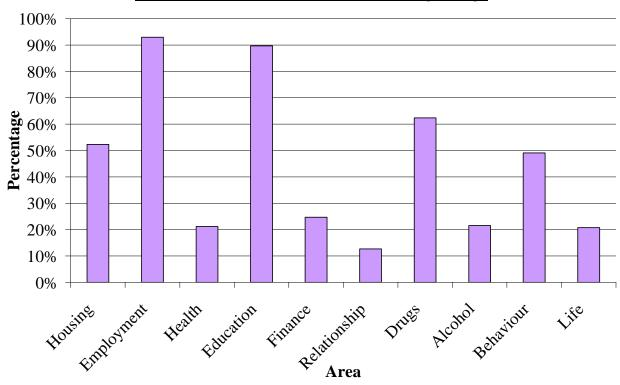


Beneficiaries Finishing in Wellingborough

- o 13 of the beneficiaries who started in Wellingborough were classified as being disabled.
- \circ 12 of the beneficiaries who finished in Wellingborough were classified as being disabled.



Needs of the Beneficiaries Started in Wellingborough

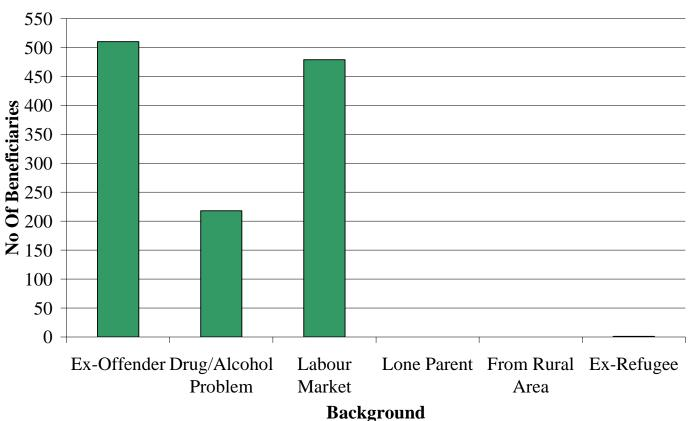


- Over 90% of the beneficiaries who started in Wellingborough needed help with employment.
- Almost 90% of the beneficiaries who started in Wellingborough needed help with education.
- Over 60% of the beneficiaries who started in Wellingborough needed help with drugs issues.





Beneficiary Background



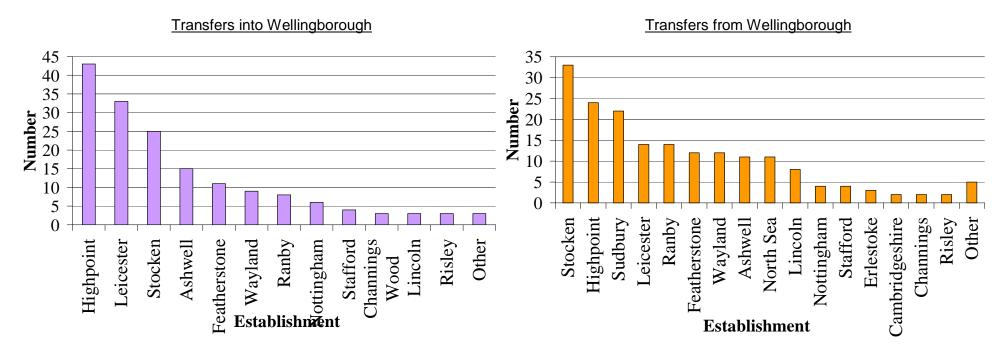
- Over 500 of the beneficiaries who started in Wellingborough were ex-offenders.
- o Nearly 500 of the beneficiaries who started in Wellingborough are on the labour market.







Transfers from other PS Plus Establishments

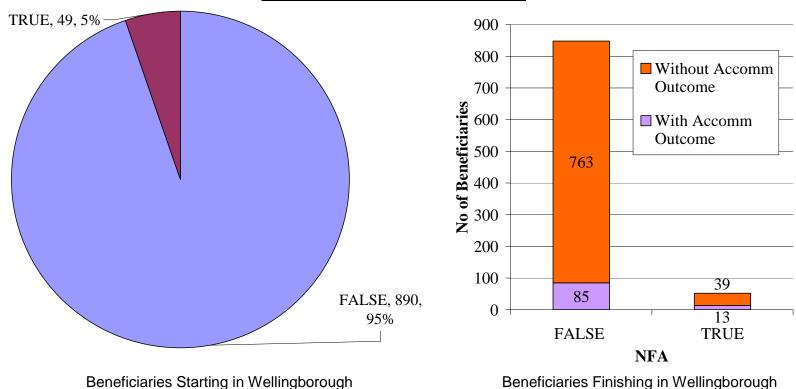


- 166 beneficiaries have transferred into Wellingborough 61% transferred to Wellingborough from Highpoint, Leicester or Stocken.
- 183 beneficiaries have transferred from Wellingborough 43% transferred from Wellingborough to Stocken, Highpoint or Sudbury.





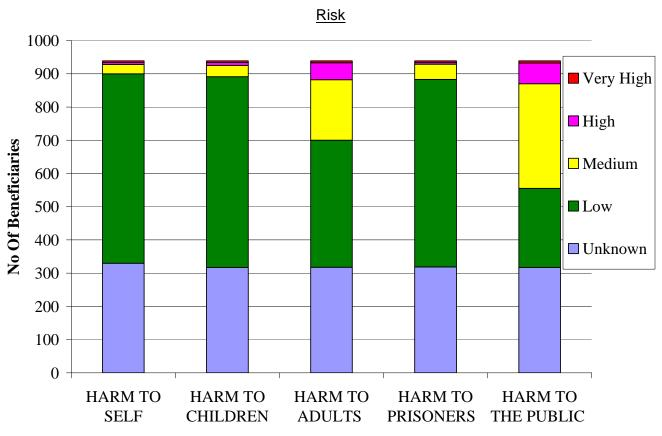
Beneficiaries that have No Fixed Abode



- o 5% (49) of the beneficiaries started in Wellingborough were classed as having no fixed abode on starting the project.
- o 52 beneficiaries were classed as having no fixed abode on finishing the project. Of these, 13 had an accommodation outcome secured.







- o For over 300 beneficiaries, the level of risk of harm is unknown.
- o Where risk is known, the majority of the beneficiaries are low risk prisoners towards themselves, children, adults, prisoners, and medium risk towards the public.





Soft Outcomes Gained

Soft Outcome	No. of beneficiaries	Soft Outcome	No. of beneficiaries
NVQs Gained While In Prison	88	Progress To Work Programme	12
Non-NVQs Gained While In Prison	86	New Deal Interview	10
CV Assisted	74	CV Written on Own	7
IAG Assistance	55	Progress To Work Interview	5
Attended ECDL	49	New Deal Programme	4
FE College Interview	34	Temporary Accommodation	4
Job Club	34	Advice On Disclosure	3
Accessed Beneficiary Fund	22	Work Experience In Custody	2
FOR Motivational Programme	22	Other Programme	2
Job Interview	22	Fresh Start Interview	2
Other Motivational Programme	21	Homeless Interview Secured	1
Rent Arrears Addressed	13	Work Experience On Release	1

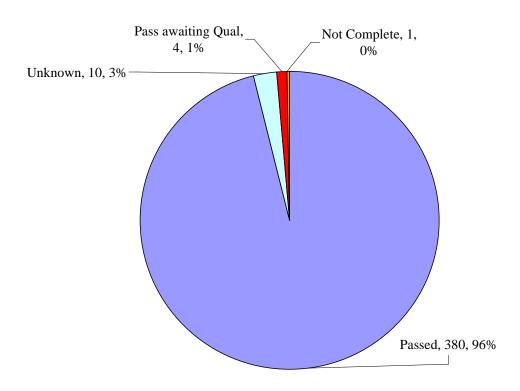
- o 573 soft outcomes were gained by Wellingborough beneficiaries.
- o 88 beneficiaries gained NVQs while in prison, while 86 gained non-NVQ qualifications.
- o 74 beneficiaries were assisted in completing a CV.
- Beneficiaries in Wellingborough attended 71 interviews Further Education, Job, New Deal and Progress to Work interviews.
- o 22 beneficiaries utilised the Beneficiary Access Fund.







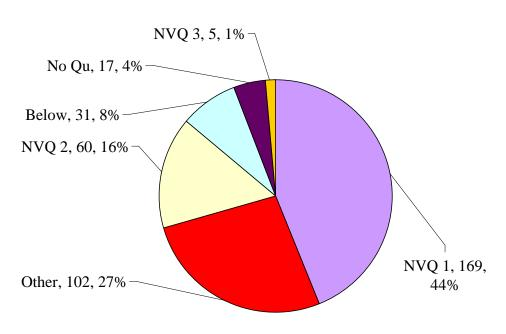
Exam Results



- o 97% (384) of the exams taken were passed.
- o No exams were failed, but for 10 exams (3%), the outcome is unknown.



NVQ Equivalence for Passed Subjects

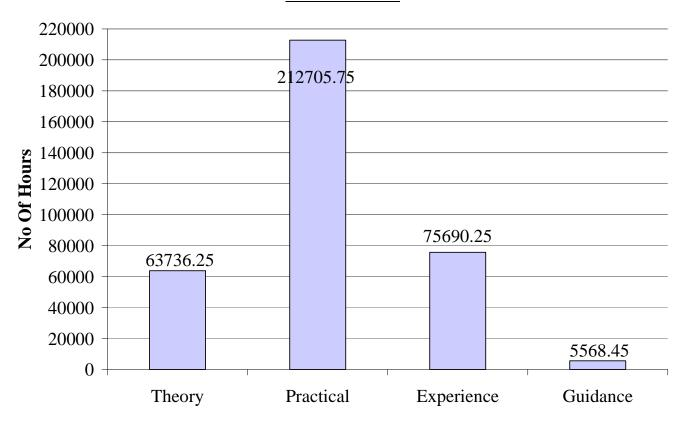


Subject	No. of beneficiaries
Other	85
Adult Literacy	57
CLAIT	47
Adult Numeracy	44
Welfare at Work	42
Social and Life Skills	39
ECDL	28
Budgeting & Money	7
Community Sports Leader Award	7
Information and communication	7
Basic Weight Training	6
A-Z Course	5
Cookery	5
ICT	5
TOTAL	384

- o 234 NVQ levels 1, 2 and 3 have been gained by beneficiaries in Wellingborough.
- o 101 adult literacy and numeracy courses have been passed by beneficiaries in Wellingborough.



Timesheet Hours

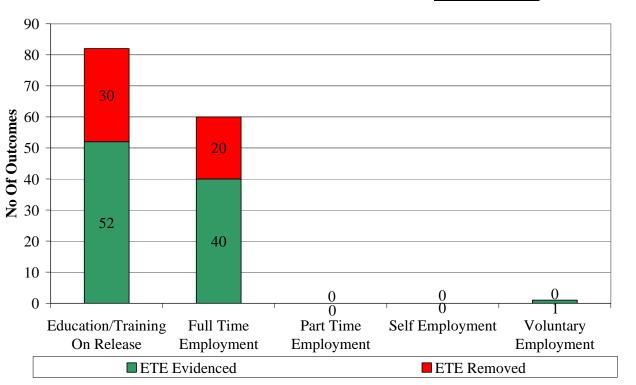


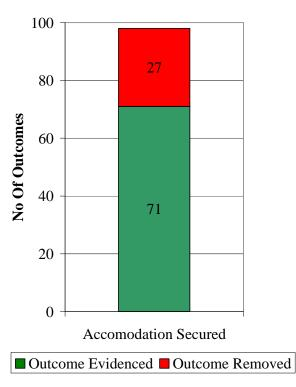
- o 357,701 hours were collected from PS Plus beneficiaries.
- o 212,706 (59%) of the hours collected were for practical activities.





Hard Outcomes





- 143 hard education, training and employment (ETE) outcomes have been recorded at Wellingborough with evidence for 93 of these outcomes (65% evidence for outcome rate).
- o 98 hard accommodation outcomes have been recorded with evidence for 71 outcomes (72% evidence for outcome rate).